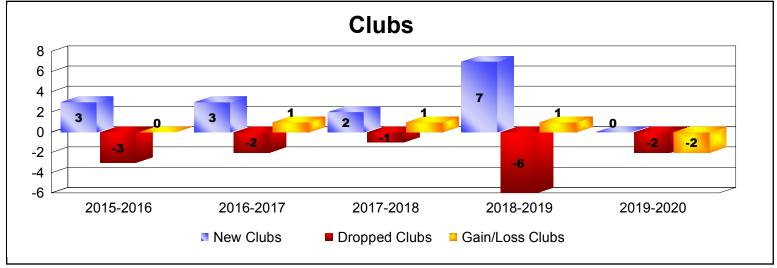
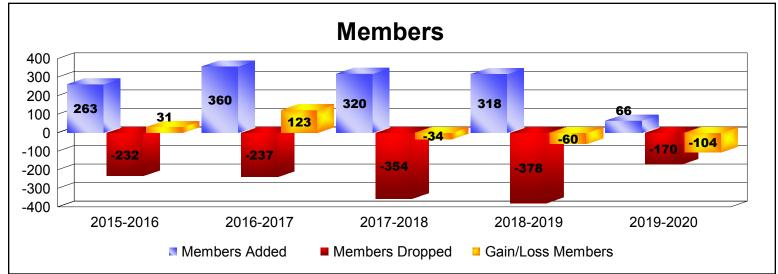
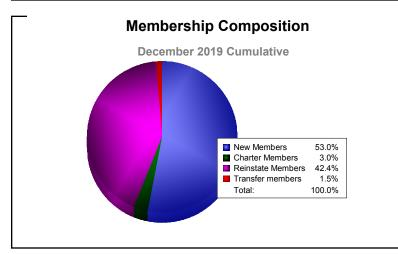
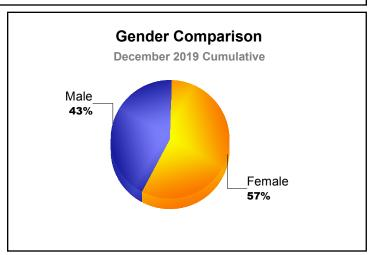
District B 8 As of December 2019 Cumulative

Year	New Clubs	Dropped Clubs	Gain/ Loss Clubs	New Members	Charter Members	Reinstate Members	Transfer Members	Total Member Added	Total Members Dropped	Gain/ Loss Members
2015-2016	3	-3	0	126	107	28	2	263	-232	31
2016-2017	3	-2	1	277	76	6	1	360	-237	123
2017-2018	2	-1	1	181	79	44	16	320	-354	-34
2018-2019	7	-6	1	147	156	14	1	318	-378	-60
2019-2020	0	-2	-2	35	2	28	1	66	-170	-104
Average	3	-3	0	153	84	24	4	265	-274	-9









MBR0065 Page 1 of 1 1/6/2020 4:35:48AM